

<u>Today we will be...</u> Making animal pictures with leaves.





Where do you find leaves and flowers? Do they all look the same?









Leaves grow on trees and other plants. They often fall off trees during the autumn months. You can find them on footpaths and in your garden.

> Sometimes you can find flowers and petals on the ground too. What kind of art could you make with these objects?



Rangoli is a folk art from India. It involves creating patterns on the floor using flowers, coloured rice and coloured sand. Rangoli designs are thought to bring good luck to Hindu people.





These Rangolis have been made with natural flowers and leaves. What can you see?





You can also create art work with leaves. Leaves have a lot of detail on them that provide natural patterns and textures. They can make great art work.





Look at this art work. How have leaves been used?

BACK




Think, pair, share











Today you are going to make animal pictures using leaves found in the playground. How do you think you will do this?





You can make leaf animals by cutting and glueing leaves to paper, in animal shapes.



Look through the next slides to see some different shaped leaves. Different leaves can be used to represent the body parts of animals. Let's have a look!









A round leaf could be used for the body of the animal. Round leaves could represent a round tummy.





long, thin leaf could be used for the legs of the animal. Long leaves can be glued in pairs to represent four

legs.






A leaf with a stem and multiple leaves could be used for antlers. The extra leaves represent the parts of the antler.



These steps show you how to make a 'leaf cow'.



Draw an outline of an animal onto white paper.



Cut leaves to different shapes.



Cut and glue longer leaves to make the legs.



Remember to press downAdd extra materials tofirmly to make the leavesmake the ears and tail.stick to the paper.



Glue the leaves onto your animal outline.

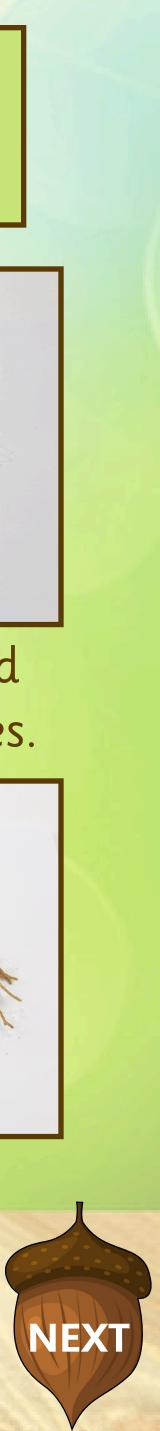


Continue cutting and overlapping the leaves.





Glue some eyes and a mouth to your animal.



Now it's your turn!

Remember, Leaves can be very fragile so make sure you handle them carefully. Have fun making your animal pictures!









What other objects could you make with leaves? How else could you use leaves to create art?

> Talk to a partner about your ideas and draw some pictures on a whiteboard.

