

Shotton Hall Primary School

Working together to

SHINE



Successful, Happy, Inspired and Nurtured towards Excellence

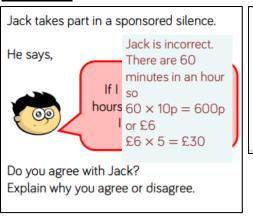
Year Four 8/7/20 Answers

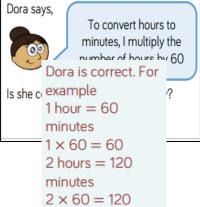
Maths

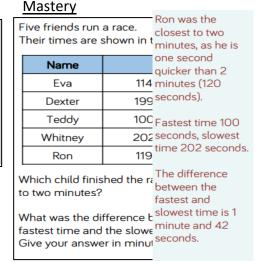
Remember your work from Monday, when you were converting between units of time. You will need to use this to help you to solve todays reasoning and mastery questions. I have included some more fluency questions in the supporting documents for anyone who would like more practice at converting.

Remember: When we convert form hours to minutes or minutes to seconds, we multiply by 60. When we convert from seconds to minutes and minutes to hours, we divide by 60.









English

We're going to keep looking at report texts. These reports are called 'non-chronological' reports. If you remember, chronological means to do something in time order. However, these reports are organised by grouping the information around a theme instead of by time order, so they are NON-chronological. In a non-chronological report, a subheading is used at the start of each paragraph to explain what information is in that section. It helps us to find what we are looking for when we are looking for specific information. Today I've included another non-chronological report, this time on Aphrodite. I'd like you to read it and answer these questions.

- 1. What do you notice about all of Aphrodite's symbols? All of Aphrodite's symbols are birds.
- 2. What was the name of Aphrodite's son? Aphrodite's son is called Eres.
- 3. Why wasn't Aphrodite happy with her husband? Aphrodite was unhappy because she was forced to marry.
- 4. How are Aphrodite and Zeus related? Zeus is Aphrodite's father.
- 5. Who is Ares? Ares is the god of war. Aphrodite was in love with him.

Foundation Subject – Science

I can research my own endangered animal, identifying the threats it faces and the conservation work going on to protect it.

To end our Science unit of work, I would like you to choose an endangered animal to research. I have included a sheet which you can use as a template to present your work or you can present it in your own way — maybe a double page spread or using the computer. You might even like to make a poster or draw a large picture of your animal but make sure you include all the information you need.
You need to:

- Include a picture of the animal (draw or print one)
- Describe the animal's habitat.
- Explain what changes to the environment have made the animal an endangered species.
- Suggest what can be done to save the animal from extinction.